A New General Method for the Preparation of Metal **Carbene Complexes**

Mark Gandelman, Boris Rybtchinski, Nissan Ashkenazi, Régis M. Gauvin, and David Milstein*

> Department of Organic Chemistry The Weizmann Institute of Science Rehovot 76100, Israel

Received March 1, 2001 Revised Manuscript Received April 19, 2001

The chemistry of late-transition-metal carbene complexes has recently received much attention, primarily due to the high catalytic activity of phosphine ruthenium carbene complexes in olefin metathesis.^{1,2} The most useful Ru carbene in these series is Grubbs' catalyst, (PCy₃)₂Cl₂Ru=CHPh, bearing a benzylidene unit.¹ Being highly active and remarkably tolerant to common functional groups, this compound found broad applications in both organic^{2b,c} and polymer chemistry.^{2d,e} Therefore, synthesis and investigation of late-metal benzylidene complexes (M=CHPh) is a topic of great interest.^{1-4a} There are several synthetic approaches toward alkylidene complexes,⁴ with the ones utilizing the corresponding diazoalkane being the most popular.^{1,2,5} However, the instability of diazo compounds and the safety issues involved in handling them seriously limit this method. Another recent approach, involving the reaction of precursors to unstable Ru(0) complexes with alkyl dihalides,⁶ is limited by the difficult synthesis of the unstable Ru(COD)(COT) precursor.⁷ New approaches toward Ru-alkylidenes starting from Ru-hydride complexes and utilizing alkyne or alkene functions were reported recently.8 Here, we present a new, synthetically simple and safe method toward carbene preparation by using sulfur ylides as carbenoid precursors.9 Such ylides are extensively used in organic chemistry.¹⁰ To our knowledge, there are no examples for the synthesis of metal carbene complexes by using these compounds,

(1) Schwab, P.; Grubbs, R. H.; Ziller, J. W. J. Am. Chem. Soc. 1996, 118, 100[°].

(2) For some reviews see: (a) Schuster, M.; Blechert, S. Angew. Chem., Int. Ed. Engl. **1997**, 36, 2036. (b) Grubbs, R. H.; Chang, S. Tetrahedron **1998**, 54, 4413. (c) Randall, M. L.; Snapper, M. L. Strem Chem. **1998**, 1. 36, 2036. (d) Noels, A. F.; Demonceanu, A. J. Phys. Org. Chem. **1998**, 11, 602. (e) Buchmeiser, M. R. Chem. Rev. **2000**, 100, 1565. (f) Dragutan, V.; Dragutan, I.; Balaban, A. T. Platinum Met. Rev. **2000**, 44, 58. (g) Trnka, T. M.; Grubbs,

R. H. Acc. Chem. Res. 2001, 34, 18.
(3) (a) Werner, H.; Stüer, W.; Laubender, M.; Lehmann, C.; Herbst-Irmer, R. Organometallics 1997, 16, 2236. (b) Werner, H.; Stüer, W.; Wolf, J.; Laubender, M.; Weberndörfer, B.; Herbst-Irmer, R.; Lehmann, C. Eur. J. Inorg. Chem. 1999, 1889.

(4) For example: (a) Brookhart, M.; Studabaker, W. B.; Humphrey, M. B.; Husk, G. R. Organometallics 1989, 8, 133. (b) Nguyen, S. T.; Johnson, L. K.; Grubbs, R. H.; Ziller, J. W. J. Am. Chem. Soc. 1992, 114, 3974. (c) Spivak, G. J.; Caulton, K. G. Organometallics 1998, 17, 5260.

(5) For reviews see: (a) Putala, M.; Lemenovskii, D. A. Russ. Chem. Rev. **1994**, 63, 1994. (b) Mizobe, Y.; Ishii, Y.; Hidai, M. Coord. Chem. Rev. **1995**, *139*, 281. (c) Herrmann, W. A. Angew. Chem., Int. Ed. Engl. **1978**, *17*, 800. See also: (d) Polse, J. L.; Kaplan, A. W.; Andersen, R. A.; Bergman, R. G.

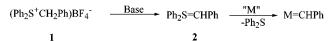
See also: (d) Polse, J. L.; Kapian, A. W.; Andersen, K. A.; Bergman, K. G. J. Am. Chem. Soc. 1998, 120, 6316.
(6) (a) Belderrain, T. R.; Grubbs, R. H. Organometallics 1997, 16, 4001.
(b) Olivan, M.; Caulton, K. G. Inorg. Chem. 1999, 38, 566.
(7) Perri, P.; Vitulli, G.; Paci, M.; Porri, L. J. Chem. Soc., Dalton Trans.

1980, 1961.

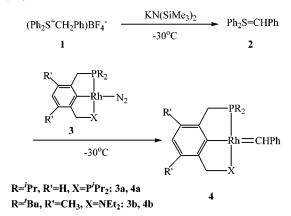
(8) (a) Grünwald, C.; Gevert, O.; Wolf, J.; Gonzalez-Herrero, P.; Werner, H. Organometallics 1996, 15, 1960. (b) Wolf, J.; Stüer, W.; Grünwald, C. Werner, H.; Schwab, P.; Schulz, M. Angew. Chem., Int. Ed. 1998, 37, 1124. (c) Wilhelm, T. E., Belderrain, T. R.; Brown, S. N.; Grubbs, R. Organometallics 1997, 16, 3867. (d) van der Schaaf, P. A.; Hafner, A. Chem. Commun. 2000, 1045.

(9) A patent application covering this work has been filed. (10) Trost, B. M.; Melvin, L. S. In Organic Chemistry, A Series of Monographs; Sulfur Ylides, Vol. 31; Blomquist, A. T., Wasserman, H. H., Eds.; Academic Press: New York, 1975

Scheme 1



Scheme 2



although metal complexes of sulfur ylides are reported.^{11,12} Also, the "transylidation" reaction, transfer of a carbenoid unit between heteroatom centers, is well-known among main group elements.¹³ The new synthetic route is general and can be applied to different metals. Moreover, it can be used for the synthesis of carbene complexes which could not be prepared by known methods.

The general pathway of metal carbene preparation is presented in Scheme 1. Benzyldiphenylsulfonium tetrafluoroborate 1, the precursor of the corresponding ylide compound, can be easily prepared by a one-pot reaction of diphenylsulfide and benzyl bromide in the presence of AgBF4.14 Deprotonation of this sulfonium salt by base results in the formation of the benzyl ylide 2, that readily reacts with the appropriate metal complex to give the metal carbene complex.

In continuation of our interest in pincer-type PCX complexes,15 we have studied the possibility of synthesis of rhodium PCXtype (X = P, N) carbene complexes by this approach. When the sulfonium salt 1 was reacted with 1 equiv of $KN(SiMe_3)_2$ at -30 °C in toluene, immediate formation of a yellow solution and precipitation of KBF₄ took place (Scheme 2). After filtration of KBF₄, the sulfur ylide 2 was reacted with complexes 3^{16} at

(14) Franzen, V.; Schmidt, H.-J.; Mertz, C. Ber. 1961, 94, 2942. See also Supporting Information.

(16) The synthesis of compounds 3 will be reported elsewhere.

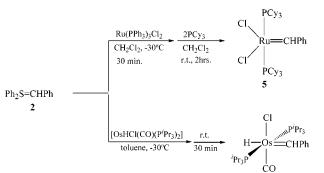
⁽¹¹⁾ For example, see: (a) Schmidbaur, H. Acc. Chem. Res. **1975**, 8, 62. (b) Lai, J. S.; Wu, R. F.; Lin, I. J. B.; Cheng, M. C.; Wang, Y. J. Organomet. Chem. **1990**, 393, 431. (c) Lin, I. J. B.; Hwan, L.; Shy, H. C.; Chen, M. C.; Wang, Y. J. Organomet. Chem. 1986, 315, 135. (d) Vicente, J.; Chicote, M. T.; Abrisqueta, M. D.; Gonzalez-Herrero, P.; Guerrero, R. Gold Bull. 1998, 31, 126. (e) Weber, L.; Matzke, T.; Boese, R. Chem. Ber. 1990, 123, 739.

⁽¹²⁾ Intermediacy of unobserved metal carbenes has been suggested in reactions using R₂S(O)CH₂: (a) Fischer, H.; Weber, L. Chem. Ber. 1984, 117, 3340. (b) Weber, L.; Luecke, E. Organometallics, 1986, 5, 2114.

⁽¹³⁾ For some examples see: (a) Hadjiarapoglou, L.; Varvoglis, A. Synthesis **1988**, 11, 913. (b) Suzuki, H.; Murafuji, T. Bull. Chem. Soc. Jpn. **1990**, 63, 950. (c) Yang, S.-Y.; Dai, L.-X.; Chen, C.-G. J. Chem. Soc., Chem. Commun. 1992 1487

⁽¹⁵⁾ For example: (a) Vigalok, A.; Milstein, D. J. Am. Chem. Soc. 1997. 119, 7873. (b) Ohff, M.; Ohff, A.; van der Boom, M. E.; Milstein, D. J. Am. Chem. Soc. 1997, 119, 11687. (c) Vigalok, A.; Uzan, O.; Shimon, L. J. W.; Ben-David, Y.; Martin, J. M. L.; Milstein, D. J. Am. Chem. Soc. 1998, 120, Jein Barta, J. Martal, S. M. E., Mistelin, B.; Shimon, L. J. W.; Ben-David, Y.; Milstein, D. Organometallics 1999, 19, 895. (e) Rybtchinski, B.; Milstein, D. Angew. Chem., Int. Ed. Engl. 1999, 38, 870. (f) Cohen, R.; van der Boom, M. E.; Shimon, L. J. W.; Rozenberg, H.; Milstein, D. J. Am. Chem. Soc. 2000, J. J. M. L. S. M. ROZLING, M. HUBBER, D. J. M. Chem. Dot. 1001.
 J. Z., 7723. (g) Ashkenazi, N.; Vigalok, A.; Parthiban, S.; Ben-David, Y.;
 Shimon, L. J. W.; Martin, J. M. L.; Milstein, D. J. Am. Chem. Soc. 2000,
 J. Am. Chem. Soc. 2000, 122, 9848.
 (16) The surfaces of sensored 2, will be senared clearbare.

Scheme 3



6

-30 °C resulting in clean conversion to the Rh-benzylidene complexes **4**. The Rh(I)-benzylidene complexes are not stable at room temperature and were characterized by multinuclear NMR spectroscopy at -40 °C. The carbene protons exhibit very characteristic low-field doublets at 19.8 and 17.2 ppm for **4a** and **4b**, respectively, in the ¹H NMR spectrum, due to coupling with the Rh center. For comparison, the sole isolated alkylidene complex of the type Rh=*CH*R shows a resonance of the carbene proton at 20.41 ppm.¹⁷ The carbenoid carbon gives rise to an extremely low-field signal in ¹³C NMR at 340.8 and 283.6 ppm for **4a** and **4b**, respectively, that provides unequivocal proof of the M=*C*HR structure. Indeed, both Ru and Rh carbenes show extremely low-field signals for the carbenoid carbon atom.^{1,17,18} Carbenes **4** can alternatively be prepared by reaction of the PCX based Rh(I) complexes **3** with phenyldiazomethane.¹⁹

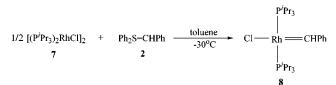
Stable, well-known metal carbenes can also easily and cleanly be prepared by the sulfur ylide approach. An example is the preparation of the synthetically very useful Grubbs' catalyst, $(PCy_3)_2Cl_2Ru=CHPh$ (5).¹ The reaction of $(PPh_3)_3RuCl_2$ in CH₂-Cl₂ with the freshly prepared sulfur ylide **2** in THF at -30 °C and concomitant substitution of the PPh₃ ligands by tricyclohexylphosphine at room-temperature results, after the workup, in the Ru–benzylidene complex **5** in 96% yield²⁰ (Scheme 3). The NMR spectra of this complex are identical to the reported ones.¹

The scope of this method is not limited to rhodium and ruthenium carbenes. For instance, Werner's hydrido-osmium carbene 6^3 was also successfully prepared by this approach

(17) Vigalok, A.; Milstein, D. Organometallics 2000, 19, 2061.

(19) Gandelman, M.; Rybtchinski, B.; Cohen, R.; Milstein, D. Unpublished results.

Scheme 4



(Scheme 3). Ylide **2** was added to the osmium complex [OsHCl-(CO)(PⁱPr₃)₂]²¹ in toluene at -30 °C, resulting in an immediate color change to orange. Stirring for additional 30 min at room temperature and workup results in quantitative formation of the benzylidene complex **6**. Spectroscopic data for **6** were identical to the reported literature values.^{3b}

Significantly, the approach described above can be applied also to the synthesis of carbenes, which could not be prepared by existing methods. Werner and co-workers have synthesized and extensively studied the chemistry of novel disubstituted Rh(I) carbene complexes *trans*-[RhCl(=CRR')(P'Pr_3)_2].¹⁸ These complexes have been prepared with the aid of SbR₃ ligands, which later were substituted by the bulky triisopropylphosphine ligands. However, attempts to prepare similar monosubstituted carbene *trans*-[RhCl(=CHPh)(P'Pr_3)_2] by use of phenyldiazomethane did not lead to the desired results.²² Remarkably, this complex can be synthesized by the new approach and without the aid of stibine ligands. When bis-(triisopropylphosphine)rhodium chloride dimer 7 reacts with 1 equiv of the sulfur ylide 2 at -30 °C in toluene, selective formation of the Rh benzylidene complex 8 is observed (Scheme 4).

The ³¹P NMR spectrum of **8** shows a doublet at 32.1 ppm, due to coupling with the Rh center (d, $J_{RhP} = 167.4$ Hz). The carbene proton exhibits a low-field doublet of triplets at 20.17 ppm in ¹H NMR, due to coupling with Rh and P atoms. The carbenoid carbon resonates at 317.86 ppm, which is in excellent agreement with the signal at 316.11 ppm observed for the analogous carbon of Werner's diphenylcarbene *trans*-[RhCl(=CPh₂)(PⁱPr₃)₂].^{18a} Compound **8** is moderately stable and decomposes at room temperature within 3–4 days.

In summary, a new, general, synthetically simple and safe method for the synthesis of metal carbene complexes is described. The method involves the reaction of a metal precursor with a sulfur ylide as the carbene donor. The reaction is selective and can be applied to different metals: alkylidenes of ruthenium, osmium, and rhodium were synthesized. Moreover, this approach allows the direct synthesis of new metal carbene complexes, which are difficult to prepare by known methods.

Acknowledgment. This work was supported by the Israel Science Foundation, Jerusalem, Israel, and by the Tashtiot program of the Israeli Ministry of Science. D.M. is the holder of the Israel Matz Professorial Chair of Organic Chemistry. We thank Yehoshua Ben-David for technical assistance.

Supporting Information Available: Text describing the synthesis of compounds **1**, **4–6**, **8** and the characterization of compounds **1**, **4**, and **8** (PDF). This material is available free of charge via the Internet at http://pubs.acs.org.

JA0157393

^{(18) (}a) Schwab, P.; Mahr, N.; Wolf, J.; Werner, H. Angew. Chem., Int. Ed. Engl. 1993, 32, 1480. (b) Werner, H. J. Organomet. Chem. 1995, 500, 331. (c) Werner, H.; Schwab, P.; Bleuel, E.; Mahr, N.; Steinert, P.; Wolf, J. Chem. Eur. J. 1997, 3, 1375. (d) Bleuel, E.; Weberndörfer, B.; Werner, H. J. Organomet. Chem. 2001, 617–618, 502.

⁽²⁰⁾ This procedure was performed under a nitrogen atmosphere. [Ph₂SCH₂Ph]BF₄ **1** (212 mg, 0.584 mmol) was dissolved in THF (5 mL) and cooled to -30 °C. A solution of KN(SiMe₃)₂ (140 mg, 0.584 mmol) in THF (2 mL) was added, resulting in a rapid change of color to yellow. The yellow solution was added, at -30 °C, to a solution of Ru(PPh₃)₃Cl₂ (552 mg, 0.576 mmol) in CH₂Cl₂ (10 mL). The mixture was kept at -30 °C for an additional 30 min. A solution of tricyclohexylphosphine (352 mg, 1.240 mmol) in CH₂-Cl₂ (7 mL) was then added, and the mixture was warmed to room temperature and stirred for 2 h. The solvent was removed under vacuum, and the residue was washed with ethanol (3 × 25 mL) to remove the residual phosphine, sulfide, and silyl byproducts. The remaining solid was dried under high vacuum to give the clean Grubbs' carbene **5** (510 mg, 0.553 mmol) in 96% yield.

 ⁽²¹⁾ Esteruelas, M. A.; Werner, H. J. Organomet. Chem. 1986, 303, 221.
 (22) Werner, H.; Mahr, N.; Frenking, G.; Jonas, V. Organometallics 1995, 14, 619.